Starting to build the side porch roof



1843 floor joists for rafters & beam




Put up a few at a time - 16" o/c



Sheathing is 12"x 7/8" pine boards




The underside



Box ends on the beam



Looking out the driveway



Oversheath with 7/16" OSB



Ice & Water shield, shingle starter



Painting the upper facer



"Dizzy" lily in our garden



Gloriosa Daisies



Red & white "Dizzy" lilies



Sunshine faces



Red Hibiscus




Board & batten siding going on




1875 post reused as a feature



Shady spot on a hot day





Really taking shape



Porch roof has been shingled



Testing for upper windows



Wheat has been harvested and the straw has been baled



First coat of stain on the siding



Very thick roller being used



Test for brick & trim finishing



A closeup view



Painting the facerboard



Garage is ready for brickwork



Finishing up for the weekend



The big work truck – 1982 Grumman Step Van



1983 Piaggio P501 Vespacar Furgone - MPR2T+25905+



- Only Little Jobs! -



1983 Piaggio P501 Vespacar Pianale MPR2T+25908+

